

Financial Results for the 1st Quarter of the FY2019 (April 1, 2018–June 30, 2018)

July 27, 2018

SHIKOKU CHEMICALS CORPORATION

Stock Code: 4099

Contents

Corporate Profile	••• 3
Highlights of Financial Results for the 1Q of FY2019	4
Financial Results Trend (consolidated and quarter)	··· 5
Sales Trends by Region	••• 6
Progress report	••• 7
Assets / Liabilities, and a total equity (consolidated)	8
Sales and Profit by Business segments	··· 9~10
Chemicals operations segment	··· 11~12
Housing Materials operations segment	··· 13~14
Sales / Operating Income Trend (consolidated)	••• 15

Copyright © SHIKOKU CHEMICALS CORPORATION WWW.Shikoku.go.in

Corporate Profile

VCompany overview

■Company name SHIKOKU CHEMICALS CORPORATION

■Incorporated October 10, 1947

The Company was established in Marugame, Kagawa Prefecture, as a producer of

carbon disulfide.

■Lines of Business (Chemical operations)Inorganic Chemicals, Organic Chemicals, Fine Chemicals

(Housing Materials operations) Interior, Exterior Finishes and Paving Materials,

Home Exterior Products. Decorative Exterior Products

■R&D,Plant Facilities 1 R&D,7 Plants

■Directory [Japan]2 branches,11 sales offices [Overseas]U.S.A,China(Shanghai,Shenzhen),

Taiwan, Shingapore

■Capital 6,867 million yen

■Number of employees Consolidated 1,131 Non-Consolidated 642(As of March 31, 2018)

▼Share of stock

■Issued Shares 58.948.063

■Number of Shareholders 4,314(As of March 31, 2018)

▼SHIKOKU CHEMICALS CORPORATION Group

[Japan]10 consolidated subsidiaries

[Overseas] one consolidated subsidiary and one unconsolidated subsidiary

SHIKOKU INTERNATIONAL CORPORATION SHIKOKU KEIZAI CORPORATION

Nippon Ryutan Kogyo Co., Ltd. SHIKOKU KEIZAI KANTO CORPORATION

Shikoku Environmental Business Company NIHON KOHKI CORPORATION

Shikoku Analytical Laboratories SHIKOKU SYSTEM KOHBOH CORPORATION

SHIKOKU KOSAN CORPORATION Shikoku Foods & Trading Company

Shikoku Foods & Insurance Service Co., Ltd.

Shikoku (Shanghai) Co., Ltd.



Copyright © SHIKOKU CHEMICALS CORPORATION WWW.Shikoku.co.jp

Highlights of Financial Results for the 1Q of FY2019

(Millions of yen)

	Consolidated cumulative 1Q					
	FY2018		FY2019		Increase of amount	Changes
	Amount	Percentage	Amount	Percentage	amount	
Net sales	12,377	100.0%	12,364	100.0%	▲ 13	▲0.1%
Operating Income	1,907	15.4%	1,549	12.5%	▲ 357	▲18.7%
Ordinary income	2,144	17.3%	1,866	15.1%	▲ 277	▲12.9 %
Net income attributable to owners of the parent	1,423	11.5%	1,234	10.0%	▲ 189	▲13.3%
Exchange rate (USD)	112		108			
Exchange rate (EUR)	120		131			

The exchange rates given above are average rates for the period from April to June.



Copyright © SHIKOKU CHEMICALS CORPORATION WWW.Shikoku.go.jp

Financial Results Trend (consolidated and quarter)





Copyright © SHIKOKU CHEMICALS CORPORATION WWW.ShiKOKU.GO.in

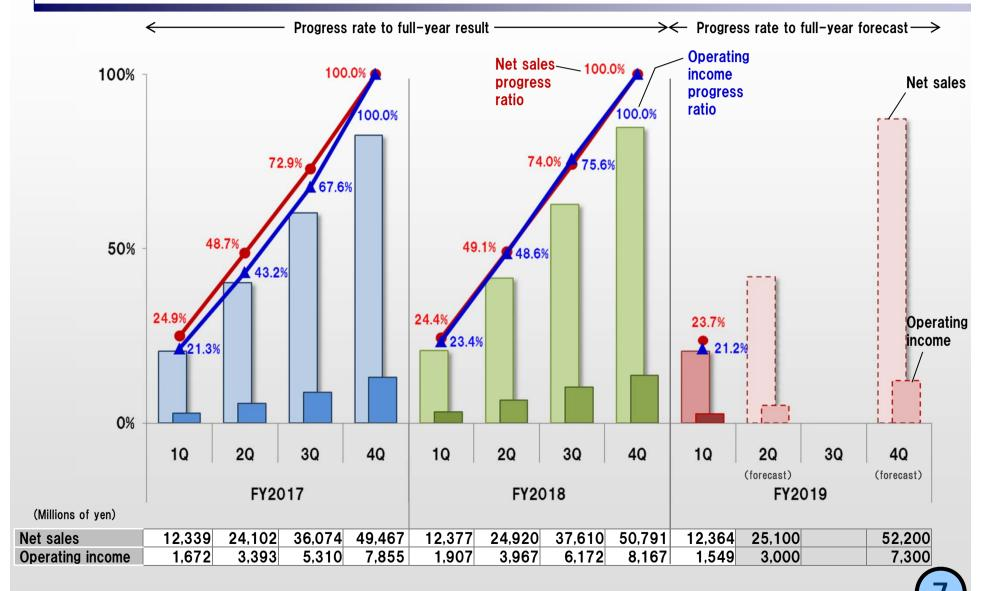
Sales Trends by Region





Copyright © SHIKOKU CHEMICALS CORPORATION WWW.Shikoku.co.in

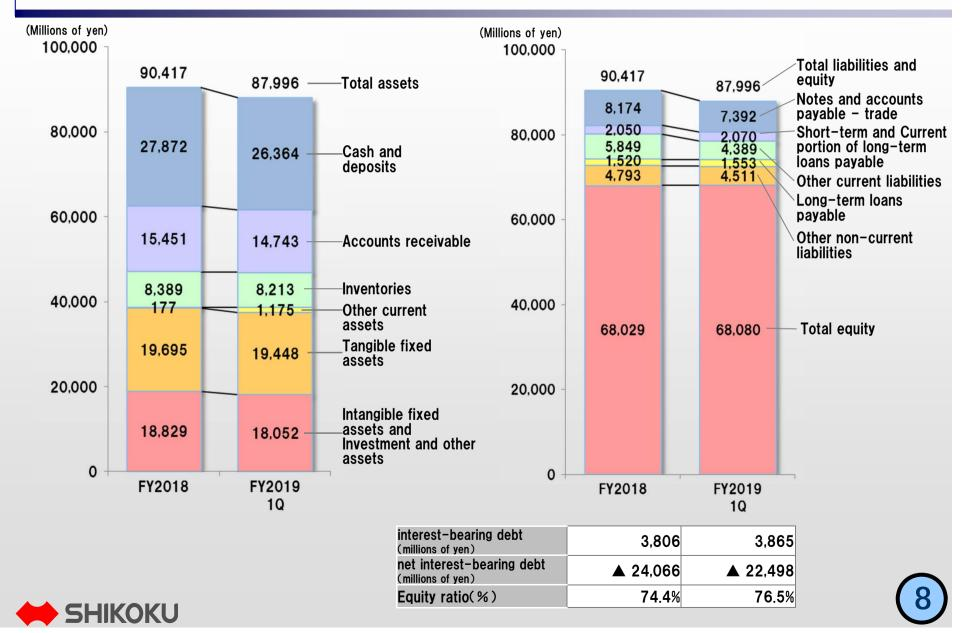
Progress report





Copyright © SHIKOKU CHEMICALS CORPORATION WWW.ShiKOKU.CO.iD

Assets / liabilities, and a total equity (consolidated)



Sales and Profit by Business segments



Housing Materials operations 4,193 (33.9%)

146 (1.2%) Exterior Inorganic **Products** Chemicals 3.746 (30.3%) 3.140 (25.4%)

Others

operations

Chemical

8.024 (64.9%)

FY2019 Consolidated cumulative 1Q **Net sales**

12,364 Interior, Exterior Finishes

and Paving Materials 446 (3.6%)

■ Segment information

(Millions of ven)

	Consolidated cumulative 1Q		Increase of	Changes	
	FY2018	FY2019	amount		
Net sales					
Chemical operations	7,845	8,024	179	2.3%	
Housing Materials operations	4,383	4,193	▲ 189	▲ 4.3%	
Segment profit					
Chemical operations	1,745	1,577	▲ 167	▲9.6%	
Housing Materials operations	633	452	▲ 181	▲28.6%	

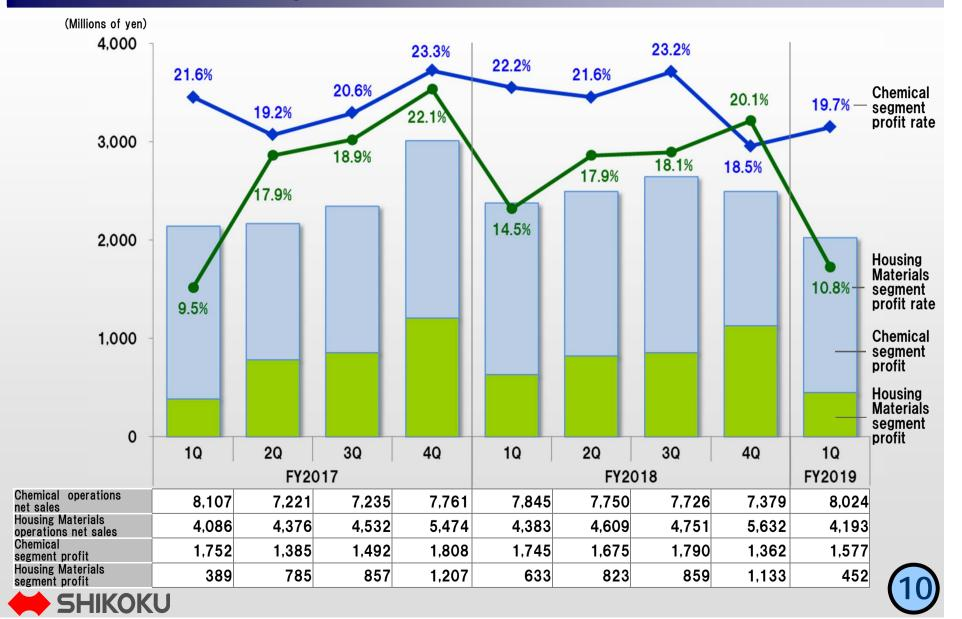
Fine Chemicals 2,044 (16.5%)

Organic Chemicals 2.839 (23.0%)



Copyright © SHIKOKU CHEMICALS CORPORATION WWW.ShiKOKU.CO.iD

Sales and Profit by Business segments (consolidated and quarter)



Chemicals operations segment

(Millions of ven)

Inorganic Chemicals 3.140 (25.4%)

FY2019 Consolidated cumulative 1Q Chemical operations Net sales 8.024

Organic Chemicals 2,839 (23.0%)-**Fine Chemicals** 2.044 (16.5%)

[Main products]

- Insoluble sulfur **Vulcanizing agent for radial tires**
- Carbon Disulfide
- Sodium Sulfate
- Sodium carbonate

[Main products]

- Cyanuric acid derivatives for swimming pool and septic tank disinfectants
- Hipolka

[Main products]

Glicoat-SMD

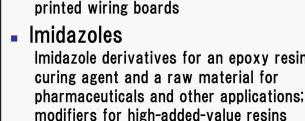
Heat-resistant OSP (Organic Solderability Preservative) for printed wiring boards

Imidazole derivatives for an epoxy resin curing agent and a raw material for pharmaceuticals and other applications; modifiers for high-added-value resins

THEIC





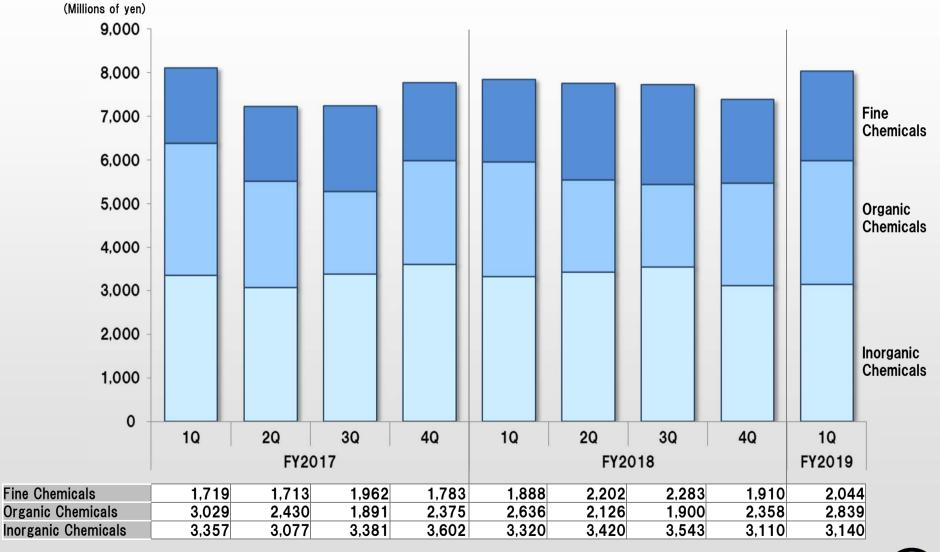








Sales Trend of Chemical operations (consolidated and quarter)







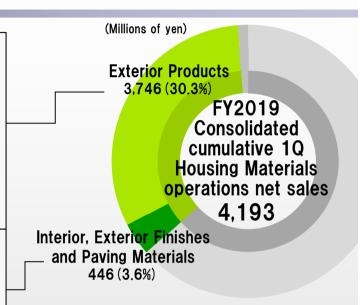
Housing Materials operations segment

[Main products]

- Home Exterior Products gates, fences, garage and accordion gate
- Decorative Exterior Products
 large gates and fences, shelter, bicycle parking, garbage collection container and Greening system

[Main products]

Interior, Exterior Finishes and Paving Materials





"Myport 7" (garage)



"Rise roof II" (shelter)



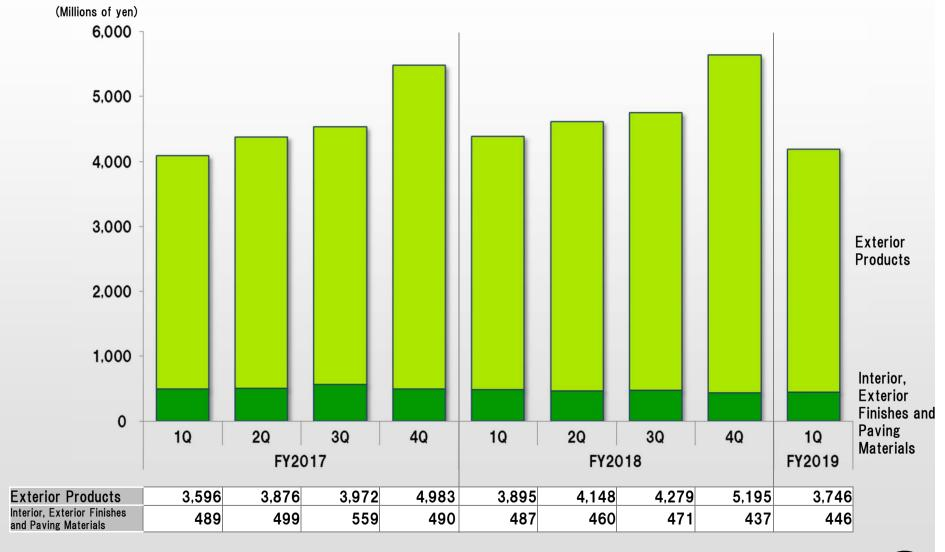
"Claris gate" (housing gate)





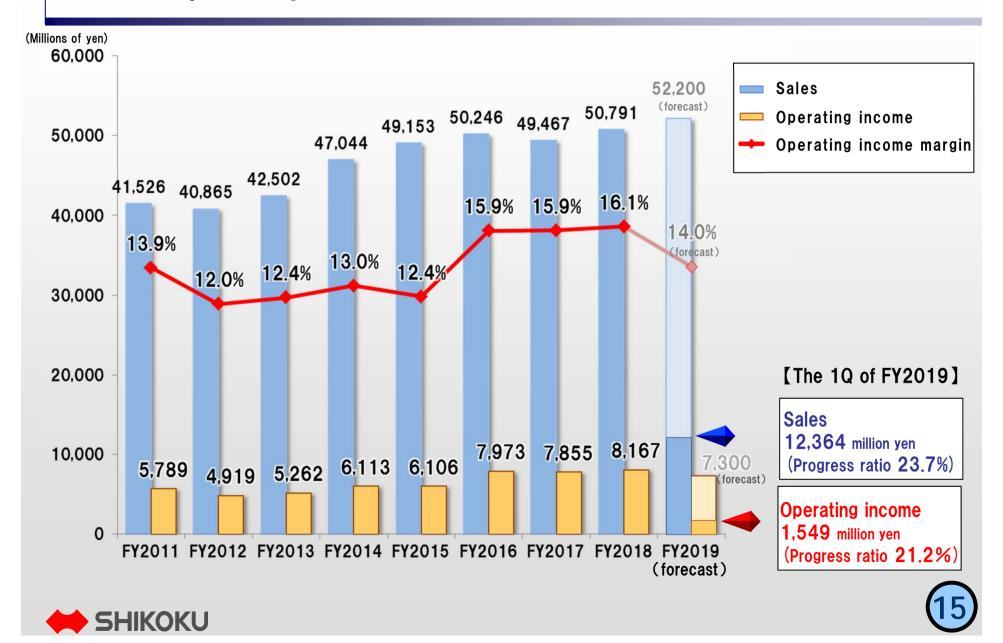
Copyright © SHIKOKU CHEMICALS CORPORATION WWW.Shikoku.go.jp

Sales Trend of Housing Materials operations (consolidated and quarter)





Sales/Operating Income Trend (consolidated)



Copyright © SHIKOKU CHEMICALS CORPORATION WWW.Shikoku.go.jp

Contact Information

Corporate planning department,

Shikoku Chemicals Corporation

TEL:+81-(0)877-21-4119

FAX:+81-(0)877-22-4119

www.shikoku.co.jp

[Note regarding this document]

Forward-looking statements or projections mentioned in this document, including earnings are based on currently available information and actual results may differ from the projection due to various factors.

Further, the purpose of this material is to provide information to the investors, and not to serve as a recommendation to buy or to sell. Please note that Shikoku Chemical Corporation will not be responsible for the consequences of investments etc.

