#### Financial Results for the FY2021 (April 1, 2020-March 31, 2021)

April 27, 2021

#### **SHIKOKU CHEMICALS CORPORATION**

Code number : 4099

#### Contents

Corporate Profile	••• 3
Highlights of Financial Results for FY2021	•••• 4
Financial Results Trend (consolidated and full-year)	••• 5
Sales Trends by Region	••• 6
Financial Results Trend (consolidated and quarter)	··· 7
Financial Results (consolidated and quarter)	··· 8
Assets (consolidated)	••• 9
Liabilities, and a total equity (consolidated)	••• 10
Cash Flow Overview (consolidated)	••• 11
Capital investment, Depreciation, R&D expenses (consolidated)	··· 12
Forecast for FY2022 (consolidated)	••• 13
Sales and Profit by Business segments	… 14~16
Chemicals operations segment	… 17~18
Housing Materials operations segment	··· 19~20

2

## **Corporate Profile**

#### Company overview

<ul> <li>Company name</li> <li>Incorporated</li> </ul>	SHIKOKU CHEMICALS CORPORATION October 10, 1947
	The Company was established in Marugame, Kagawa Prefecture, as a producer of carbon disulfide.
■Lines of Business	(Housing Materials operations)Interior, Exterior Finishes and Paving Materials,
	Home Exterior Products, Decorative Exterior Products
R&D,Plant Facilitie	s 1 R&D,7 Plants
■Directory	(Japan)2 branches,7 sales offices (Overseas)U.S.A,China(Shanghai,Shenzhen), Taiwan,Shingapore
■Capital	6,867 million yen
<ul> <li>Number of employ</li> <li>Share of stock</li> </ul>	vees Consolidated 1,194 Non-Consolidated 618 (As of March 31, 2021)
<ul><li>Issued Shares</li><li>Number of Shareh</li></ul>	55 million shares nolders 4,136 (As of March 31, 2021)

#### ▼SHIKOKU CHEMICALS CORPORATION Group

(Japan)10 consolidated subsidiaries(Overseas)one consolidated subsidiary and one unconsolidated subsidiarySHIKOKU INTERNATIONAL CORPORATIONSHIKOKU KEIZAI CONippon Ryutan Kogyo Co., Ltd.SHIKOKU KEIZAI KAShikoku Environmental Business CompanyNIHON KOHKI CORPORATIONShikoku Analytical LaboratoriesSHIKOKU SYSTEM KSHIKOKU KOSAN CORPORATIONShikoku Foods & Tra

SHIKOKU KEIZAI CORPORATION SHIKOKU KEIZAI KANTO CORPORATION NIHON KOHKI CORPORATION SHIKOKU SYSTEM KOHBOH CORPORATION Shikoku Foods & Trading Company Shikoku Foods & Insurance Service Co., Ltd. Shikoku (Shanghai) Co., Ltd.



#### **Highlights of Financial Results for FY2021**

(Millions of yen)

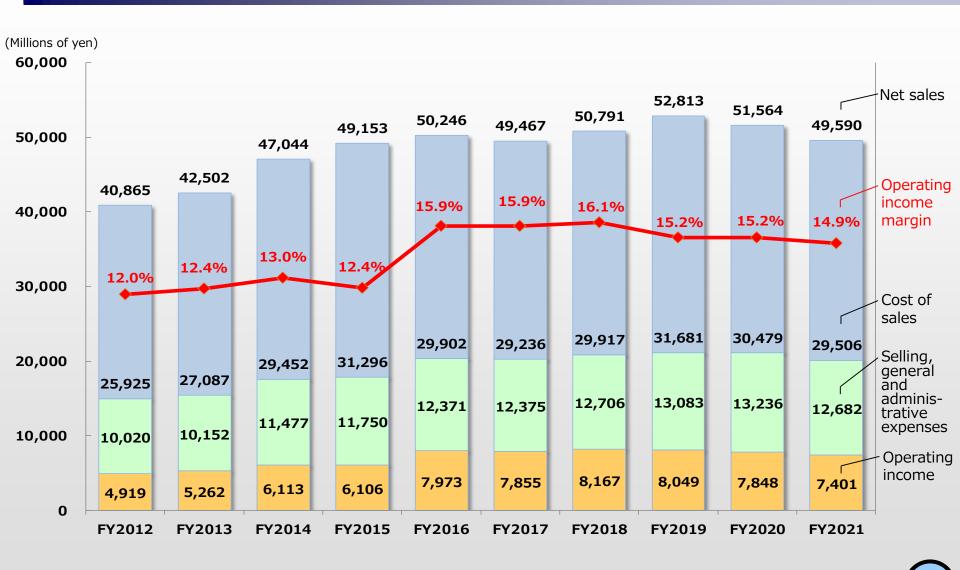
	FY2	020	FY2	021	Increase of	Changes	
	Amount	Percentage	Amount	Percentage	amount	Changes	
Net sales	51,564	100.0%	49,590	100.0%	▲ 1,973	▲3.8%	
Operating Income	7,848	15.2%	7,401	14.9%	<b>▲</b> 447	▲5.7%	
Ordinary income	8,022	15.6%	7,997	16.1%	<b>▲</b> 24	▲0.3%	
Net income attributable to owners of the parent	5,610	10.9%	5,760	11.6%	149	2.7%	
Exchange rate (USD)	109		106				
Exchange rate (EUR)	122		122				

The exchange rates given above are average rates for the period from April to March.



Copyright © SHIKOKU CHEMICALS CORPORATION

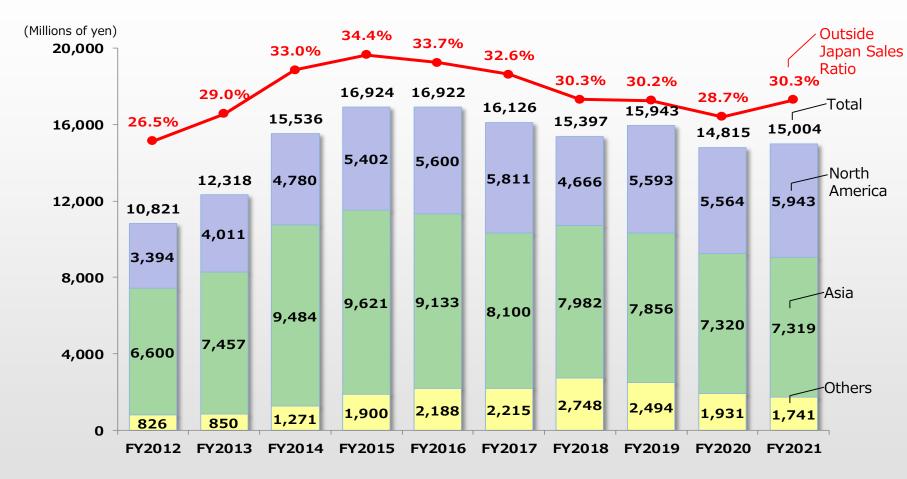
#### Financial Results Trend (consolidated and full-year)





0

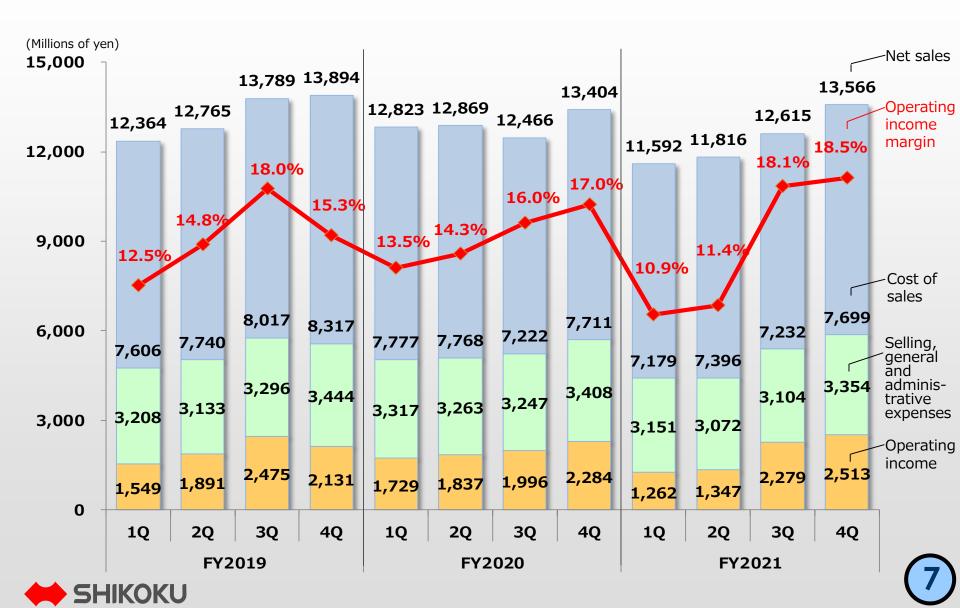
### Sales Trends by Region



Exchange rate (USD)	79	82	100	109	121	108	111	111	109	106	
Exchange rate (EUR)	110	106	132	139	133	120	128	129	122	122	



#### Financial Results Trend (consolidated and quarter)



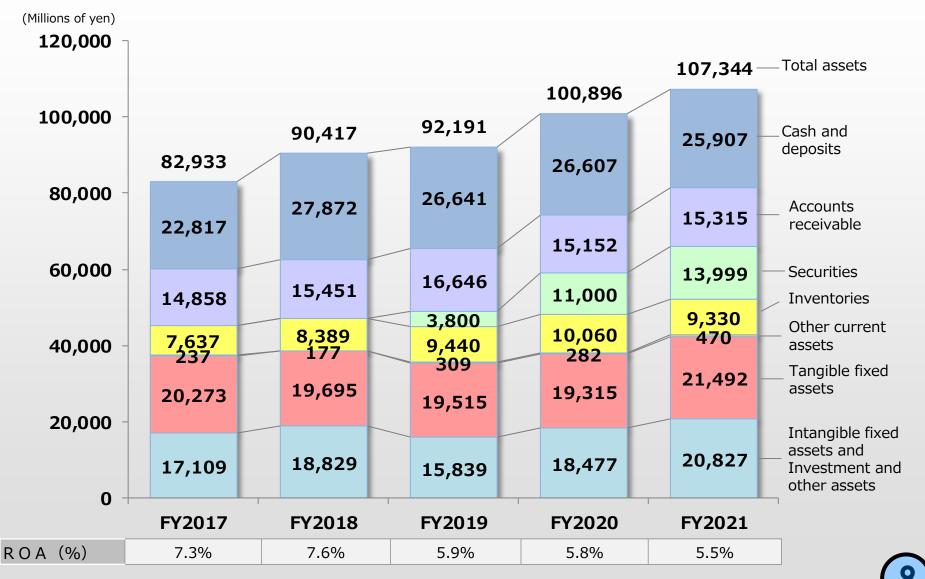
#### Financial Results (consolidated and quarter)

(Millions of yen)

	1Q		2Q		3Q		4Q		FY2021	
		year-on year changes		year-on year changes		year-on year changes		year-on year changes		year-on year changes
Net sales	11,592	▲ 1,231 (▲9.6%)	11,816	▲ 1,053 (▲8.2%)		148 (+1.2%)		162 (+1.2%)		▲ 1,973 (▲3.8%)
Operating income	1,262	▲ 467 (▲27.0%)	1,347	▲ 490 (▲26.7%)	////	282 (+14.1%)	2,513	228 (+10.0%)	/ 401	▲ 447 (▲5.7%)
Ordinary income	1,441	▲ 341 (▲19.2%)	1,380	▲ 462 (▲25.1%)	/ <×<	248 (+11.7%)	////	530 (+23.5%)	/ 44/	▲ 24 (▲0.3%)
Net income attributable to owners of the parent	946	▲ 263 (▲21.8%)	977	▲ 346 (▲26.2%)	I YX/	494 (+33.1%)	ΙΧΔΧ	265 (+16.8%)		149 (+2.7%)

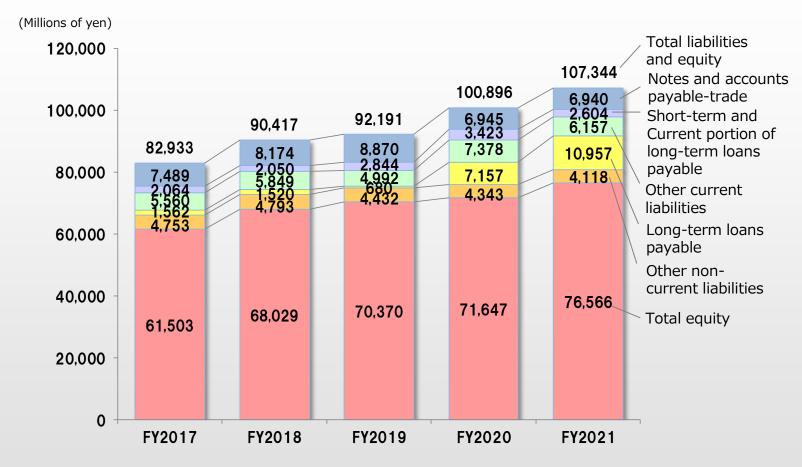


#### Assets (consolidated)





#### Liabilities, and a total equity (consolidated)

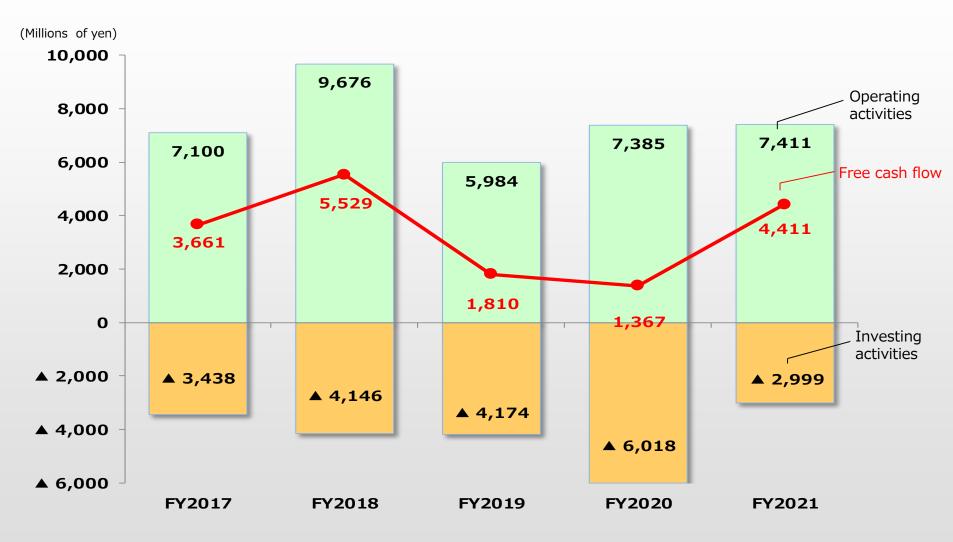


ROE (%)	10.1	10.3	7.9	8.0	7.9
interest-bearing debt (millions of yen)	3,853	3,806	3,768	10,838	13,834
net interest-bearing debt (millions of yen)	▲ 18,963	▲ 24,066	▲ 22,872	▲15,769	▲12,072
Ratio of equity attributable to owners of the Parent (%)	73.4	74.4	75.5	70.2	70.5





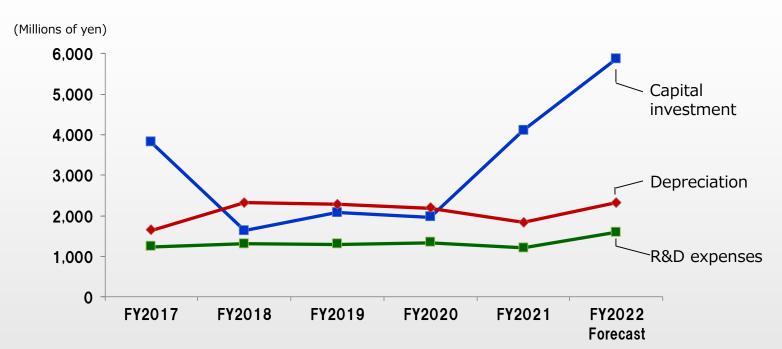
#### Cash Flow Overview (consolidated)







#### Capital investment, Depreciation, R&D expenses (consolidated)



	FY2017	FY2018	FY2019	FY2020	FY2021	FY2022 Forecast
Capital investment	3,815	1,628	2,073	1,961	4,106	5,873
Depreciation	1,645	2,318	2,281	2,189	1,835	2,319
R&D expenses	1,235	1,310	1,295	1,338	1,207	1,594





#### Forecast for FY2022 (consolidated)

(millions of yen)

	FY2021	FY2022 (Forecast)	Increase of amount	Changes
Net sales	49,590	51,500	1,910	3.9%
Operating Income	7,401	8,000	599	8.1%
Ordinary income	7,997	8,300	303	3.8%
Net income attributable to owners of the parent	5,760	6,000	240	4.2%

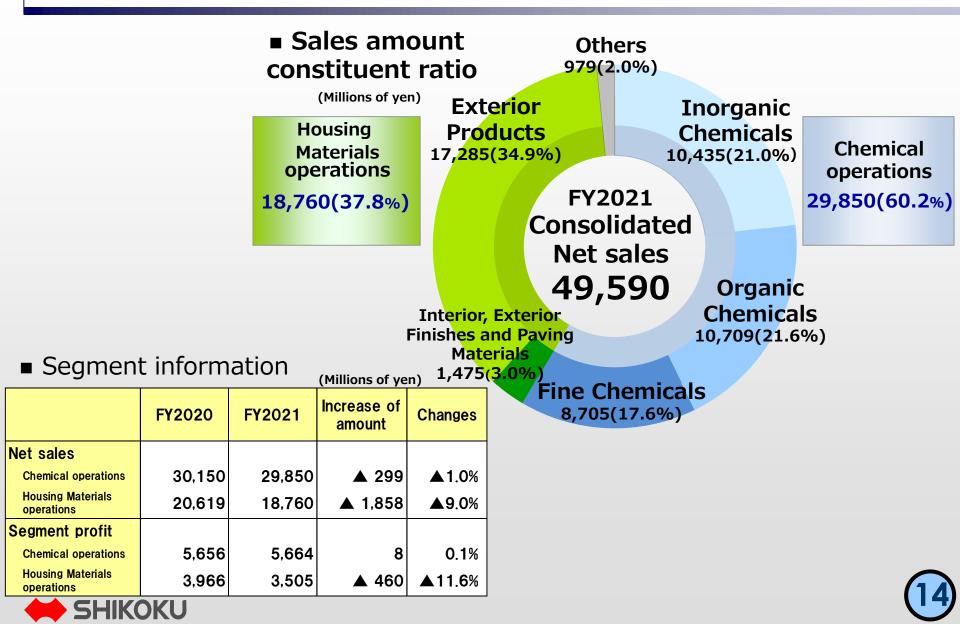
\*Assumed exchange rates are as follows:

105 yen per U.S. dollar, and 128 yen per euro.

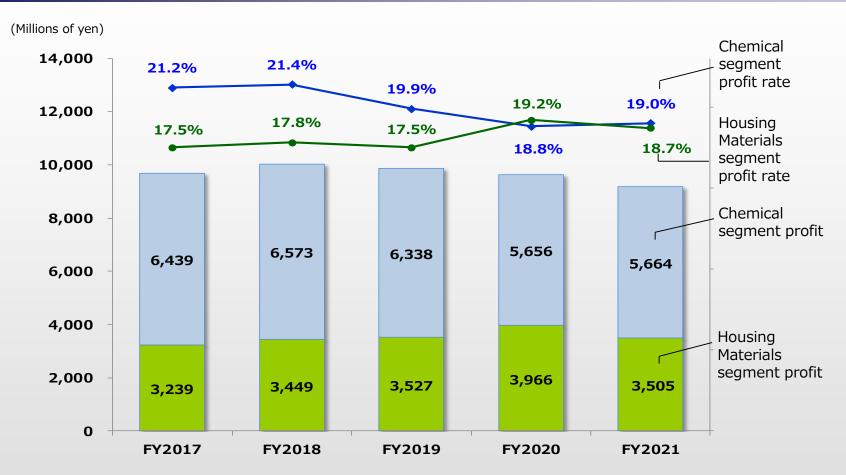




### Sales and Profit by Business segments



# Sales and Profit by Business segments (consolidated and full-year)



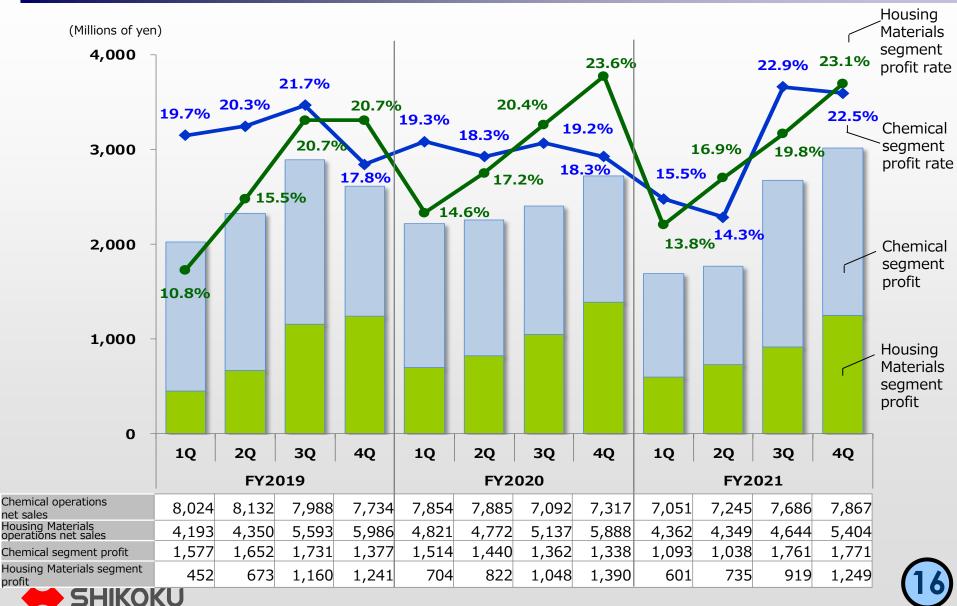
Chemical operations net sales	30,325	30,701	31,879	30,150	29,850
Housing Materials operations net sales	18,468	19,376	20,124	20,619	18,760
Chemical segment profit	6,439	6,573	6,338	5,656	5,664
Housing Materials segment profit	3,239	3,449	3,527	3,966	3,505



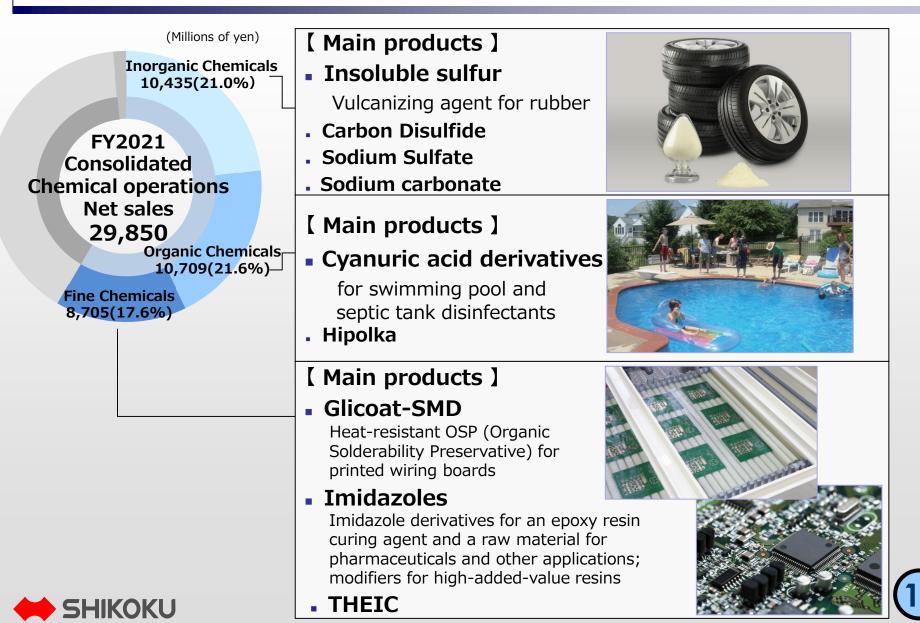


profit

#### Sales and Profit by Business segments (consolidated and quarter)



### **Chemicals operations segment**



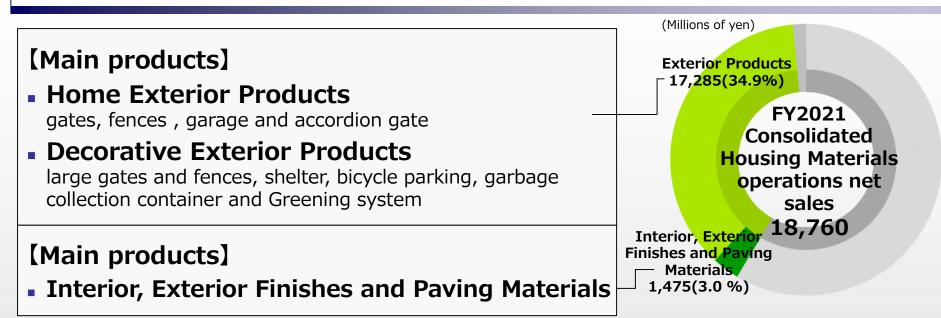
# Sales Trend of Chemical operations (consolidated and quarter)







## Housing Materials operations segment



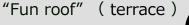


large gates





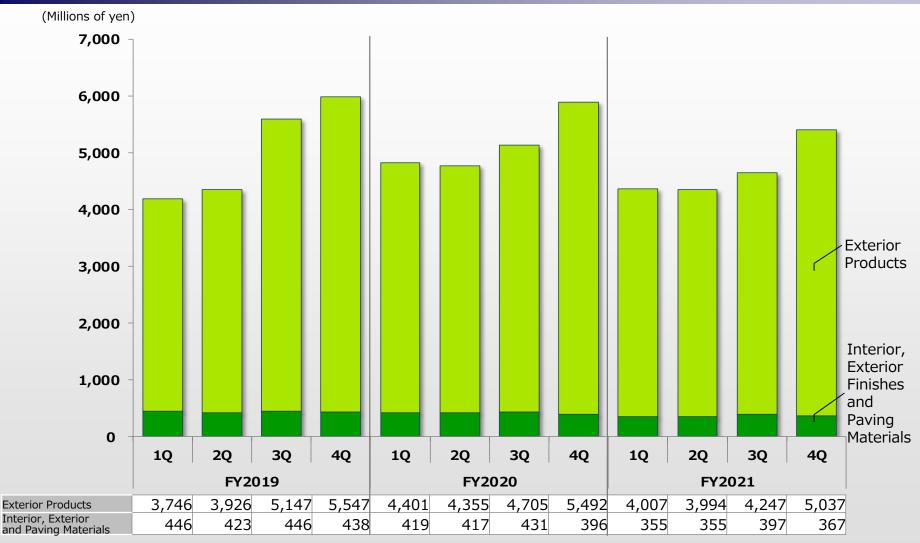
Interior



Copyright © SHIKOKU CHEMICALS CORPORATION

www.shikoku.co.jp

# Sales Trend of Housing Materials operations (consolidated and quarter)







#### Contact Information

```
Corporate planning department,
```

Shikoku Chemicals Corporation

```
TEL: +81-(0)877-21-4119
```

```
FAX : +81-(0)877-22-4119
```

www.shikoku.co.jp/

[Note regarding this document]

Forward-looking statements or projections mentioned in this document, including earnings are based on currently available information and actual results may differ from the projection due to various factors. Further, the purpose of this material is to provide information to the investors, and not to serve as a recommendation to buy or to sell. Please note that Shikoku Chemical Corporation will not be responsible for the consequences of investments etc.



